

VRVII VRV-WII VRVIII-S

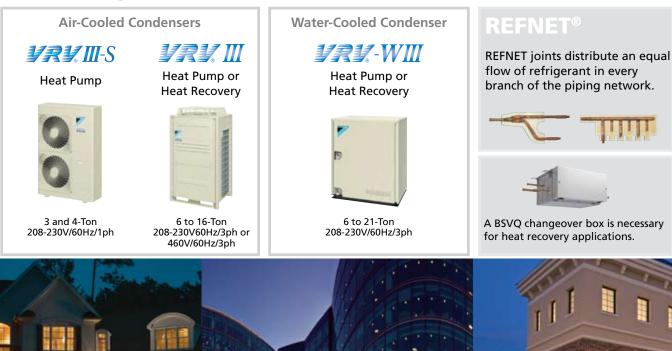
UN



AIR COOLED . WATER COOLED . RESIDENTIAL . COMMERCIAL . RENOVATION . NEW CONSTRUCTION

VRV: The Components

Condensing units



Controls



LonWorks[®] Networks Compatible Interface

- Interface for LonWorks networks
- Communication via LON protocol (twisted pair wire)
- 64 units connectable per interface
- Unlimited site size
- Quick, easy installation

Integrated control system connecting VRV system with

Building Management system

- Interface for BMS system
- Communication via BACnet[®] protocol (BACnet/IP)
- 256 units connectable per BACnet[®] gateway (with DAM411B51)
- Unlimited site size
- Quick, easy installation



IMP-128/256/512/768/1,024

- 1,024 indoor units (organized in up to 200 control groups)
- Management of AC units and ancillary equipment
- Operation on one master PC and one sub PC (sub PC option)
- Remote monitoring via the Web
- Alarm e-mail function

Intelligent Controller



DCS601C71

- 64 groups (128 indoor units) connectable
- Management of AC units and ancillary equipment
- Touch screen display
- Built-in Ethernet port, Web enabled (optional)
- Alarm e-mail function

VRV Indoor Units

								Capacit	y Rango	е					Page
	Indoor Type	МВН	7.5	09	12	18	24	30	36	42	48	54	72	96	
		Tons	0.6	0.75	1	1.5	2	2.5	3	3.5	4	4.5	6	8	
	Vertical air handling unit (horizontal RHS is possible)	FXTQ_PAVJU													4
Ducted	DC ducted concealed ceiling (medium static)	FXMQ_PVJU													6
Duc	Concealed ceiling unit (medium static)	FXMQ_MVJU													8
	Slim duct built-in concealed ceiling unit	FXDQ_MVJU													10
	Round flow ceiling mounted cassette	FXFQ_PVJU		▲ ₹₫	▲ ₹₫	▲ €			▲ ₹2						12
	2' x 2' 4-way ceiling mounted cassette	FXZQ_M7VJU													14
free	Wall mounted unit	FXAQ_MVJU													16
Duct-free	Ceiling suspended unit	FXHQ_MVJU													18
	Floor standing unit	FXLQ_MVJU													20
	Concealed floor standing unit	FXNQ_MVJU													20
Ventilation	100% Outside Air Processing Unit	FXMQ_MFVJU													22

Available (11 types, 51 models)

记 Condensate pump standard on model

Outside air connection possible on model

Vertical Air Handling Unit

Concealed. Powerful. Compact. Comfortable.

The upflow or horizontal (RHS) air handling unit is designed for use with all Daikin VRV[®] systems allowing more flexibility and combination possibilities. Ranging from 1 to 4 1/2 tons, the vertical air handling* unit by Daikin will take your next installation above and beyond your expectations.

*Horizontal right configuration is possible





Outside air integration possible

Integrated KRP1 function to minimize cost

operation (boost) is now possibleReduced operational deadband

3kW to 20kW

The FXTQ_PAVJU represents an improvement in Electric Heater options and control logic versus previous units:
Wide line up of electric heat (field installed) options from

Electric heater operation in combination with heat pump

Electric heater options

Model Name			Electrica	al heater c	apacity				
wodel Name	3kW	5kW	6kW	8kW	10kW	15kW	20kW		
FXTQ12PAVJU			Х	X	Х	Х	Х		
FXTQ18PAVJU	٠			X	Х	Х	Х		
FXTQ24PAVJU	٠				•	Х	Х		
FXTQ30PAVJU	٠	٠				Х	Х		
FXTQ36PAVJU	٠	•			•	Х	Х		
FXTQ42PAVJU	٠	٠	•	•		•	Х		
FXTQ48PAVJU	٠	٠	٠	٠		•	•		
FXTQ54PAVJU • • • • • • • •									
Electric heater operation with heat pump is allowed X Not allowed									

Only electric heater operation is allowed

Acceptable 2 step heating operation

Features and Benefits

- Reduced installation time with integrated Electronic Expansion Valve and Printed Circuit Boards
- Improved application flexibility with the ability to mix and match with other Daikin indoor units on the same system
- Wider application range with dual voltage 208-230V/1ph/60Hz power supply
- Reduced piping cost with smaller piping diameters
- Only up flow and horizontal right installation is permitted
- Improved user comfort with 2 selectable fan speeds (H and L)
- New fan "Auto" logic allowing the unit to be commissioned where the fan operation will cycle on and off with the load
- The ECM fan motor as standard contributes to the increase in energy efficiency, reduction in sound and increased ESP (up to 0.5" W.G.)
- Ideal replacement for fan coils, vertical stacks or PTACs
- Replacement for geothermal heat pump and traditional split systems
- New construction or replacement

A field supplied and installed Ground Fault Circuit Interrupter is required when utilizing the electric heat option Application Offices Hotels Multi-family residences Single family residences

FXTQ Specifications

FXTQ Specification	ons		1-Ton	1.5-Ton	2-Ton	2.5-Ton	3-Ton	3.5-Ton	4-Ton	4.5-Ton	
Model Name	0110		1	FXTQ18PAVJU		1	FXTQ36PAVJU	1	FXTQ48PAVJU		
Power Supply		V/ph/Hz				208-23	80/1/60				
Cooling Capacity		Btu/h	12,000	18,000	24,000	30,000	36,000	42,000	48,000	54,000	
Heating Capacity		Btu/h	13,500	20,000	27,000	34,000	40,000	47,000	54,000	60,000	
Refrigerant			R-410A	R-410A	R-410A	R-410A	R-410A	R-410A	R-410A	R-410A	
Refrigerant Control				Electronic Expansion Valve							
Airflow Rate H/L	cfm	400/280	600/420	800/560	1,000/700	1,200/840	1,400/980	1,600/1,120	1,800/1,260		
Unit Weight		lbs.	119	119	145	145	145	167	167	167	
Unit Height		in.	46 3/4	46 3/4	53 1/4	53 1/4	53 1/4	53 1/4	53 1/4	53 1/4	
Unit Width		in.	19 1/2	19 1/2	22	22	22	22	22	22	
Unit Depth		in.	22	22	24	24	24	24	24	24	
Sound Pressure H/L		dB(A)	n/a	n/a	n/a	n/a	n/a	n/a	n/a	n/a	
External Static Pressure	e Range	in. W.G.	up to 0.5	up to 0.5	up to 0.5	up to 0.5	up to 0.5	up to 0.5	up to 0.5	up to 0.5	
Unit Condensate Conne	ection	in. O.D.	3/4 (fpt)	3/4 (fpt)	3/4 (fpt)	3/4 (fpt)	3/4 (fpt)	3/4 (fpt)	3/4 (fpt)	3/4 (fpt)	
Pipe Connections	Gas	in.	1/2 (Braze)	1/2 (Braze)	5/8 (Braze)	5/8 (Braze)	5/8 (Braze)	5/8 (Braze)	5/8 (Braze)	5/8 (Braze)	
ripe connections	Liquid	in.	1/4 (Braze)	1/4 (Braze)	3/8 (Braze)	3/8 (Braze)	3/8 (Braze)	3/8 (Braze)	3/8 (Braze)	3/8 (Braze)	
External Finish					Fully insula	ated, painted ste	eel cabinet with	gray finish			
Protection Devices						Fu	ise				
Protection Devices						Fan Motor The	rmal Protector				
Recommended Fuse/Bre	eaker	А	15	15	15	15	15	15	15	15	

Nominal Conditions:

Cooling Mode Indoor: 80 °F DB / 67 °F WB Outdoor: 95 °F DB Pipe Length: 25 ft. Level Difference: 0 ft.

Heating Mode Indoor: 70 °F DB Outdoor: 47 °F DB / 43 °F WB Pipe Length: 25 ft. Level Difference: 0 ft.

Note: Specifications are subject to change without notice.

FXTQ Accessories								
Model Name	FXTQ12PAVJU	FXTQ18PAVJU	FXTQ24PAVJU	FXTQ30PAVJU	FXTQ36PAVJU	FXTQ42PAVJU	FXTQ48PAVJU	FXTQ54PAVJU
Navigation Remote Controller	BRC1E71							
Simplified Wired Remote Controller*	BRC2A71							
Wireless Remote Controller	BRC4C82							
Remote Sensor kit	KRCS01-4B							
Wiring Adaptor PCB (interface with aux/primary heater, humidifier, OA damper/fan)	KRP1C75 ¹							
Group Control Adaptor PCB (connects to external BMS)	KRP4A74 ²							
External Control Adapter for Outdoor Unit	DTA104A53 ²							
Fixing Box	KRP1B101 ³							
Air Filter	FIL 36-42	FIL 36-42	FIL 48-61					
Insulation Kit (vertical)	DPI 36-42/20	DPI 36-42/20	DPI 48-61/-20					
Insulation Kit (horizontal)	DPIH 36-42	DPIH 36-42	DPIH48-61	DPIH48-61	DPIH48-61	DPIH48-61	DPIH48-61	DPIH48-61
1 Need 2///AC power supply								

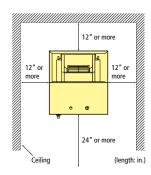
¹ Need 24VAC power supply

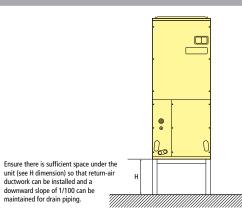
² Need 16VDC power supply

³ Fixing box installed beside the unit

* Optional face plates available to provide a more intuitive user interface and disable specific functions

FXTQ Installation Space





ABSOLUTE COMFORT

DC Ducted Concealed Ceiling Unit (medium static) FXMQ_PVJU

Concealed. Quiet. Compact. Comfortable.

For small to large well-populated spaces in need of a concealed air-conditioning system, you can count on our ceiling mounted ducted unit. This extremely powerful unit's compact design allows it to be completely concealed – and it's perfect for offices, restaurants, shops or even hotel ballrooms.





Outside air integration possible



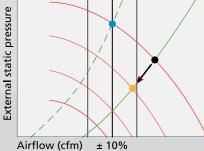
Condensate pump as standard

Auto adjust External Static Pressure

- After installation, it is possible the actual duct resistance is lower than expected at the time of designing. As a consequence, the air flow will be too high.
- With the automatic air flow adjustment function the unit can adapt its fan speed to a lower curve, so the air flow decreases.
- The air flow will always be within 10% of the rated air flow because of the amount of possible fan curves (more than 8 fan curves available per model).
- Alternatively the installer can manually select a fan curve with the wired remote control.

Application

- Hotels/Conference centers
- Multi-family residences
- Single family residences
- Offices
- Retail



AITTOW (CITII) $\pm 10\%$

- Fan characteristic curve
 Actual duct resistance curve
- — Duct resistance curve at the time of designing
- Rated airflow
- Airflow with out airflow automatic adjustment
- Actual airflow

Features and Benefits

- New ducted indoor unit designed to unify the FXSQ and FXMQ range with the best features taken from both units
- Available from 7.5 MBH to 48 MBH
- Improved efficiency with our new DC fan motor
- Auto adjusting airflow at commissioning based on ESP
- Medium ESP capabilities of up to 0.8" W.G.
- Three user selected fan speeds available plus fan "Auto" logic
- Low profile design less that 12" high
- Built-in condensate pump
- Indoor Air Quality options include filters (MERV 8 and 13) and UV Air Cleaner Module
- Service access from below

FXMQ_P Specifications

FXMQ_P Spec	ificatio	ons	0.6-Ton	0.75-Ton	1-Ton	1.5-Ton	2-Ton	2.5-Ton	3-Ton	4-Ton			
Model Name			FXMQ07PVJU	FXMQ09PVJU	FXMQ12PVJU	FXMQ18PVJU	FXMQ24PVJU	FXMQ30PVJU	FXMQ36PVJU	FXMQ48PVJU			
Power Supply		V/ph/Hz				208-	230/1/60						
Cooling Capacity		Btu/h	7,500	9,500	12,000	18,000	24,000	30,000	36,000	48,000			
Heating Capacity		Btu/h	8,500	10,500	13,500	20,000	27,000	34,000	40,000	54,000			
Refrigerant			R-410A	R-410A	R-410A	R-410A	R-410A	R-410A	R-410A	R-410A			
Refrigerant Control				Electronic Expansion Valve									
Airflow Rate HH/H/	L	cfm	317/264/229	317/264/229	335/282/246	635/582/529	688/618/565	882/794/706	1,130/953/812	1,377/1,165/988			
Unit Weight	lbs.	55	55	55	80	80	80	102	102				
Unit Height		in.	11 13/16	11 13/16	11 13/16	11 13/16	11 13/16	11 13/16	11 13/16	11 13/16			
Unit Width	in.	21 5/8	21 5/8	21 5/8	39 3/8	39 3/8	39 3/8	55 1/8	55 1/8				
Unit Depth	in.	27 9/16	27 9/16	27 9/16	27 9/16	27 9/16	27 9/16	27 9/16	27 9/16				
Sound Pressure H/L		dB(A)	33/29	33/29	34/29	41/37	42/38	43/39	43/39	44/40			
External Static Pres (High/Low)	sure	in. W.G.	0.40/0.12	0.40/0.12	0.40/0.12	0.80/0.20	0.80/0.20	0.80/0.20	0.80/0.20	0.80/0.20			
Unit Condensate Connection		in. O.D.	1 1/4	1 1/4	1 1/4	1 1/4	1 1/4	1 1/4	1 1/4	1 1/4			
Condensate Pump	Lift	in.	18 3/8	18 3/8	18 3/8	18 3/8	18 3/8	18 3/8	18 3/8	18 3/8			
Ding Connections	Liquid	in.	1/4 Flare	1/4 Flare	1/4 Flare	1/4 Flare	3/8 Flare	3/8 Flare	3/8 Flare	3/8 Flare			
Pipe Connections	Gas	in.	1/2 Flare	1/2 Flare	1/2 Flare	1/2 Flare	5/8 Flare	5/8 Flare	5/8 Flare	5/8 Flare			
External Finish						Galvaniz	ed Steel Plate						
Protection Devices							Fuse verload Protecto	r					
Recommended Fuse Breaker	e/	А	15	15	15	15	15	15	15	15			

Nominal Conditions:

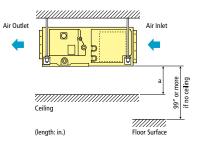
Cooling Mode Indoor: 80 °F DB / 67 °F WB Outdoor: 95 °F DB Pipe Length: 25 ft. Level Difference: 0 ft. Heating Mode Indoor: 70 °F DB Outdoor: 47 °F DB / 43 °F WB Pipe Length: 25 ft. Level Difference: 0 ft.

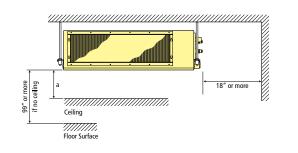
Note: Specifications are subject to change without notice.

FXMQ_P Accessories								
Model Name	FXMQ07PVJU	FXMQ09PVJU	FXMQ12PVJU	FXMQ18PVJU	FXMQ24PVJU	FXMQ30PVJU	FXMQ36PVJU	FXMQ48PVJU
Navigation Remote Controller	BRC1E71							
Simplified Wired Remote Controller*	BRC2A71							
Wireless Remote Controller	BRC4C82							
Remote Sensor Kit	KRCS01-4B							
Wiring Adaptor PCB (interface with aux/primary heater, humidifier, OA damper/fan)	KRP1B71							
Group Control Adaptor PCB (connects to external BMS)	KRP4A71							

* Optional face plates available to provide a more intuitive user interface and disable specific functions

FXMQ_P Installation Space





ABSOLUTE COMFORT

Concealed Ceiling Unit (medium static) FXMQ_MVJU

Concealed. Slim design. Strong. Comfortable.

The new FXMQ_MVJU ducted fan coil unit is ideal for larger open space floor plans usually found in offices, retails, hotels or education facilities. It is a perfect addition to Daikin's line up of ducted units that performs well across multiple spaces that can benefit from the same mode of operation, limiting equipment and installation cost.



Application

Schools

Churches

5.8 ...

Hotel/Conference centers

Retail/Shopping centersLarge open plan offices

Outside air integration possible

Features and Benefits

- Greater design flexibility with a capacity range extended to 96 MBH
- Improved ductwork and filtration flexibility with high CFM and ESP capabilities of up to 1.1" W.G.
- Low profile design of less than 19" high to reduce required installation space
- Built-in condensate float switch (condensate pump is not included)

e pump is



FXMQ_M Specifications

FXMQ_M Specific	ations		6-Ton	8-Ton	
Model Name			FXMQ72MVJU	FXMQ96MVJU	
Power Supply		V/ph/Hz	208-23	80/1/60	
Cooling Capacity		Btu/h	72,000	96,000	
Heating Capacity		Btu/h	81,000	108,000	
Refrigerant			R-410A R-410A		
Refrigerant Control			Electronic Expansion Valve		
Airflow Rate H/L		cfm	2,047 / 1,764	2,541 / 2,188	
Unit Weight		lbs.	302	302	
Unit Height		in.	18 1/8	18 1/8	
Unit Width		in.	54 3/8	54 3/8	
Unit Depth		in.	43 5/16	43 5/16	
Sound Pressure H/L		dB(A)	48/45	48/45	
External Static Pressure (Nominal/Maximum)		in. W.G.	0.38/0.95	0.43/0.95	
Unit Condensate Connec	tion	in. O.D.	1	1	
Bing Connections	Liquid	in.	3/8 Flare	3/8 Flare	
Pipe Connections	Gas	in.	3/4 Flare	7/8 Flare	
External Finish			Galvanized	Steel Plate	
Protection Devices			Fu	se	
FIOLECTION DEVICES			Fan Motor The	rmal Protector	
Recommended Fuse/Brea	aker	А	15	15	



Note: Specifications are subject to change without notice.

Cooling Mode Indoor: 80 °F DB / 67 °F WB Outdoor: 95 °F DB Pipe Length: 25 ft. Level Difference: 0 ft.


Nominal Conditions:

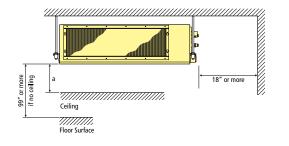
Heating Mode Indoor: 70 °F DB Outdoor: 47 °F DB / 43 °F WB Pipe Length: 25 ft. Level Difference: 0 ft.

FXMQ_M Accessories		
Model Name	FXMQ72MVJU	FXMQ96MVJU
Navigation Remote Controller	BRC1E71	BRC1E71
Simplified Wired Remote Controller*	BRC2A71	BRC2A71
Wireless Remote Controller	BRC4C82	BRC4C82
Remote Sensor Kit	KRCS01-1B	KRCS01-1B
Wiring Adaptor PCB (interface with aux/primary heater, humidifier, OA damper/fan)	KRP1B71	KRP1B71
Group Control Adaptor PCB (connects to external BMS)	KRP4A71	KRP4A71
High Efficiency Filter Kit (MERV 13)	DACA-MQ96M-13-1K	DACA-MQ96M-13-1K
High Efficiency Filter Kit (MERV 8)	DACA-MQ96M-8-1K	DACA-MQ96M-8-1K
* 0 1 1 1 1 1 1 1		11 10 6 11

* Optional face plates available to provide a more intuitive user interface and disable specific functions

FXMQ_M Installation Space





ABSOLUTE COMFORT

Slim Duct Built-In Concealed Ceiling Unit FXDQ_MVJU

Concealed. Slim. Quiet. Comfortable

The slim duct built-in concealed unit is available for use with the VRV systems to complement the existing concealed ceiling unit options (FXMQ). With its low profile and low sound level this unit can be installed into limited ceiling void, bulkhead or soffit space.



Condensate pump as standard



Outside air integration possible



Filter included

Application

- Hotel rooms
- Multi-family residences
- Single family residences
- School dormitories
- Retail

Features and Benefits

- Slim height, at only 7 7/8", makes it suitable for most of the applications where attic / bulkhead space is limited
- With a sound level as low as 29 dB(A) for the 7.5, 9 or 12 MBH indoor unit, these units are among the quietest on the market
- Factory set rear suction; bottom suction is possible to reverse
- Washable filter included
- Condensate pump with vertical lift of up to 21 5/8" included as standard
- Blends unobtrusively with any interior decor; only the suction and discharge grills are visible
- Medium static pressure facilitates unit use with flexible ducts of varying length

FXDQ Specifications

FXDQ Specificat	tions		0.6-Ton	0.75-Ton	1-Ton	1.5-Ton	2-Ton
Model Name			FXDQ07MVJU	FXDQ09MVJU	FXDQ12MVJU	FXDQ18MVJU	FXDQ24MVJU
Power Supply		V/ph/Hz			208-230/1/60		
Cooling Capacity		Btu/h	7,500	9,500	12,000	18,000	24,000
Heating Capacity		Btu/h	8,500	10,500	13,500	20,000	27,000
Refrigerant			R-410A	R-410A	R-410A	R-410A	R-410A
Refrigerant Control					Electronic Expansion Va	lve	
Airflow Rate H/L		cfm	280/226	280/226	280/226	440/350	580/460
Unit Weight				51	51	63	71
nit Height in.			7 7/8	7 7/8	7 7/8	7 7/8	7 7/8
Init Width in.			27 9/16	27 9/16	27 9/16	35 7/16	43 5/16
Jnit Depth in.			24 7/16	24 7/16	24 7/16	24 7/16	24 7/16
Sound Pressure H/L		dB(A)	33/29	33/29	33/29	35/31	36/32
External Static Pressu (High/Low)	re	in. W.G.	0.12/0.04	0.12/0.04	0.12/0.04	0.17/0.06	0.17/0.06
Unit Condensate Con	nection	in. O.D.	1 1/32	1 1/32	1 1/32	1 1/32	1 1/32
Condensate Pump Lif	t	in.	21 5/8	21 5/8	21 5/8	21 5/8	21 5/8
Dina Connections	Liquid	in.	1/4 Flare	1/4 Flare	1/4 Flare	1/4 Flare	3/8 Flare
Pipe Connections	Gas	in.	1/2 Flare	1/2 Flare	1/2 Flare	1/2 Flare	5/8 Flare
External Finish					Galvanized Steel Plat	е	
Protection Devices					Fuse		
rotection Devices				F	an Motor Thermal Prote	ctor	
Recommended Fuse/E	Breaker	A	15	15	15	15	15
Standard Filter Type				Rem	ovable, Washable, Milde	w Proof	

Nominal Conditions:

Cooling Mode Indoor: 80 °F DB / 67 °F WB Outdoor: 95 °F DB Pipe Length: 25 ft. Level Difference: 0 ft. Heating Mode Indoor: 70 °F DB Outdoor: 47 °F DB / 43 °F WB Pipe Length: 25 ft. Level Difference: 0 ft.

Note: Specifications are subject to change without notice.

APFXDQ18

APRFFXDQ18

APRFFXDQ18F

Level Diffe	erence: U ft.	Level Differ	ence: 0 ft.			
FXDQ Accessories						
Model Name	FX	DQ07MVJU	FXDQ09MVJU	FXDQ12MVJU	FXDQ18MVJU	FXDQ24MVJU
Navigation Remote Controller		BRC1E71	BRC1E71	BRC1E71	BRC1E71	BRC1E71
Simplified Wired Remote Contro	ller*	BRC2A71	BRC2A71	BRC2A71	BRC2A71	BRC2A71
Wireless Remote Controller		BRC4C82	BRC4C82	BRC4C82	BRC4C82	BRC4C82
Remote Sensor Kit	K	(RCS01-1B	KRCS01-1B	KRCS01-1B	KRCS01-1B	KRCS01-1B
Wiring Adaptor PCB (interface with aux/primary heater, humidit	ier, OA damper/fan)	KRP1B71-D	KRP1B71-D	KRP1B71-D	KRP1B71-D	KRP1B71-D
Group Control Adaptor PCB		KRP4A74	KRP4A74	KRP4A74	KRP4A74	KRP4A74

APFXDQ070912

APRFFXDQ070912

 Filter Media Replacement
 APRFFXDQ070912F
 APRFFXDQ070912F
 APRFFXDQ070912F

 * Optional face plates available to provide a more intuitive user interface and disable specific functions
 Filter Media Replacement
 Filter Media Replacement

APFXDQ070912

APRFFXDQ070912

FXDQ Installation Space

Access Panel with return air filter (single door)

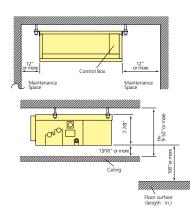
(connects to external BMS) Access Panel (single door)

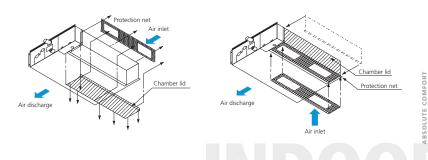
Choose an installation site that ensures both optimum air distribution and sufficient clearance for maintenance.

The return air inlet can be easily changed from rear to bottom using the same chamber lid.

APFXDQ070912

APRFFXDQ070912





APFXDQ24

APRFFXDQ24

APRFFXDQ24F

Round Flow Ceiling-Mounted Cassette FXFQ_PVJU

ROUND FLOW

Quiet. Elegant. Customizable. Low-maintenance. Comfortable.

The Round Flow cassette is ideal for open plan applications such as classrooms and offices where variances in temperature and airflow can cause discomfort. With 23 configurable airflow distribution patterns, it can also be effective in smaller, more intricate spaces too.



Condensate pump as standard



Outside air integration possible



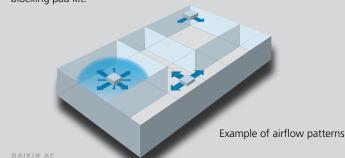
Filter included

Features and Benefits

- 360° airflow to reduce drafts and improve comfort
- Models range from 9 MBH to 48 MBH
- Improved flexibility with 23 different possible airflow patterns, ensuring ideal air distribution to maximize comfort and savings
- Lower air velocities for better room airflow distribution
- Reduced unit weight and improved efficiency with a light weight fan
- Stain resistant and easily cleanable decoration panel coating
- Silver ion antibacterial drain pan treatment
- 3 user selectable fan speeds (HH, H and L)

Airflow directions

For air discharge in 2 or 3 directions, it is necessary to make field settings by remote controller and to close the air outlet(s). Refer to the section FIELD SETTING in the installation manual of the optional blocking pad kit.



Application

- Retail
- Schools Offices
- Restaurants



FXFQ Specifications

FXFQ Specificatio	nc		0.75-Ton	1-Ton	1.5-Ton	2-Ton	2.5-Ton	3-Ton	4-Ton			
	115											
Model Name			FXFQ09PVJU	FXFQ12PVJU	FXFQ18PVJU	FXFQ24PVJU	FXFQ30PVJU	FXFQ36PVJU	FXFQ48PVJU			
Power Supply		V/ph/Hz				208-230/1/60						
Rated Cooling Capacity		Btu/h	9,500	12,000	18,000	24,000	30,000	36,000	48,000			
Rated Heating Capacity		Btu/h	10,500	13,500	20,000	27,000	34,000	40,000	54,000			
Refrigerant						R-410A						
Refrigerant Control			Electronic Expansion Valve									
Airflow Rate HH/H/L		cfm	460/390/350	460/390/350	560/470/390	780/620/470	830/670/530	1,180/910/700	1,220/970/790			
Unit Weight		lbs.	43	43	43	48.5	48.5	55	55			
Unit Height		in.	9 11/16	9 11/16	9 11/16	9 11/16	9 11/16	11 5/16	11 5/16			
Unit Width		in.	33 1/16	33 1/16	33 1/16	33 1/16	33 1/16	33 1/16	33 1/16			
Unit Depth		in.	33 1/16	33 1/16	33 1/16	33 1/16	33 1/16	33 1/16	33 1/16			
Sound Pressure HH/H/L		dB(A)	30/28/27	30/28/27	32/30/27	36/32/28	38/35/31	44/38/32	45/40/34			
Unit Condensate Conne	ction	in. O.D.	1 1/4	1 1/4	1 1/4	1 1/4	1 1/4	1 1/4	1 1/4			
Condensate Pump Lift		in.	33 1/2	33 1/2	33 1/2	33 1/2	33 1/2	33 1/2	33 1/2			
Dina Connections	Gas	in.	1/4 (Flare)	1/4 (Flare)	1/4 (Flare)	3/8 (Flare)	3/8 (Flare)	3/8 (Flare)	3/8 (Flare)			
Pipe Connections	Liquid	in.	1/2 (Flare)	1/2 (Flare)	1/2 (Flare)	5/8(Flare)	5/8(Flare)	5/8(Flare)	5/8(Flare)			
External Finish					Ga	Ivanized Steel Pla	ate					
Durate ation Devilates						Fuse/Breaker						
Protection Devices					Fan M	lotor Thermal Pro	tector					
Recommended Fuse/Bre	aker	Α	15	15	15	15	15	15	15			
Standard Filter Type			Mold Resistant Resin Net									

Nominal Conditions:

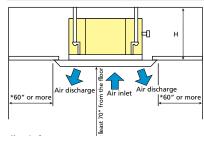
Cooling Mode Indoor: 80 °F DB / 67 °F WB Outdoor: 95 °F DB Pipe Length: 25 ft. Level Difference: 0 ft.

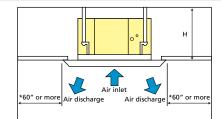
Heating Mode Indoor: 70 °F DB Outdoor: 47 °F DB / 43 °F WB Pipe Length: 25 ft. Level Difference: 0 ft.

Note: Specifications are subject to change without notice.

FXFQ Accessories							
Model Name	FXFQ09PVJU	FXFQ12PVJU	FXFQ18PVJU	FXFQ24PVJU	FXFQ30PVJU	FXFQ36PVJU	FXFQ48PVJU
Navigation Remote Controller	BRC1E71						
Simplified Wired Remote Controller*	BRC2A71						
Wireless Remote Controller	BRC7F812						
Remote Sensor Kit	KRCS01-4B						
Decoration Panel	BYCP125K-W1						
Wiring Adaptor PCB (interface with aux/primary heater, humidifier, OA damper/fan)	KRP1C75						
Group Control Adaptor PCB (connects to external BMS)	KRP4A74						
Long-Life Replacement Filter	KAFP551K160						
Panel Spacer	KDBP55H160FA						
Fresh Air Intake Kit with T pipe	KDDP55B160K						
Fresh Air Intake Kit without T pipe	KDDP55B160						

* Optional face plates available to provide a more intuitive user interface and disable specific functions





Model	Н		
FXFQ09 • 12 • 18 • 24 • 30PVJU	10″		
FXFQ36 • 48PVJU	11 3/4" or more		

2' x 2' 4-way Ceiling-mounted cassette FXZQ_M7VJU

Soft. Elegant. Customizable. Low-maintenance. Comfortable.

From corner stores to offices and classrooms, our elegant ceilingmounted cassette units provide low-noise, customizable comfort. Airflow can be sent in any of four directions, and the ability to shut down one or two sides allows for easy corner installation. For easier installation, units fit in a standard 2' x 2' ceiling grid.





Condensate pump as standard




Outside air integration possible



Filter included

Application

- Retail
- Schools
- Offices

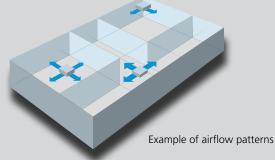


Features and Benefits

- Sound pressure levels are as low as 29 dB(A)
- Space-saving depth of units requires only 11.6" of ceiling space
- Three auto-swing positions to choose from standard, draft prevention and ceiling stain prevention
- Simple installation with an easy-to-fit decoration panel, easy height adjustment and a suction grille that can rotate up to 90°
- Easy-to-clean grille, washable long-life filter and optional high efficiency filters
- Trouble-free condensate pump inside the unit
- Models range from 7.5 MBH to 18 MBH

Airflow directions

For air discharge in 2 or 3 directions, it is necessary to make field settings by remote controller and to close the air outlet(s). Refer to the section FIELD SETTING in the installation manual of the optional blocking pad kit.



FXZQ Specifications

FXZQ Specificat	ions		0.6-Ton	0.75-Ton	1-Ton	1.5-Ton		
Model Name			FXZQ07M7VJU	FXZQ09M7VJU	FXZQ12M7VJU	FXZQ18M7VJU		
Power Supply		V/ph/Hz		208-23	0/1/60			
Cooling Capacity		Btu/h	7,500	9,500	12,000	18,000		
Heating Capacity		Btu/h	8,700	11,100	14,000	21,000		
Refrigerant			R-410A	R-410A	R-410A	R-410A		
Refrigerant Control				Electronic Exp	ansion Valve			
Airflow Rate H/L		cfm	320/247	335/265	495/353	495/353		
Unit Weight		lbs.	42	42	42	42		
Unit Height in.			11 1/4	11 1/4	11 1/4	11 1/4		
Unit Width		in.	22 5/8	22 5/8	22 5/8	22 5/8		
Unit Depth		in.	22 5/8	22 5/8	22 5/8	22 5/8		
Sound Pressure H/L		dB(A)	31/29	33/29	41/34	41/34		
Unit Condensate Conr	ection	in. O.D.	1 1/32	1 1/32	1 1/32	1 1/32		
Condensate Pump Lift		in.	21 1/2	21 1/2	21 1/2	21 1/2		
Pipe Connections	Liquid	in.	1/4 Flare	1/4 Flare	1/4 Flare	1/4 Flare		
ripe connections	Gas	in.	1/2 Flare	1/2 Flare	1/2 Flare	1/2 Flare		
External Finish			Galvanized Steel Plate					
Protection Devices				Fu	se			
Protection Devices				Fan Motor The	mal Protector			
Recommended Fuse/B	reaker	A	15	15	15	15		
Standard Filter Type				Resin Net (with Mold Resistant)				

Nominal Conditions:

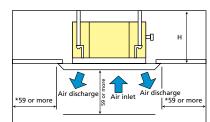
Cooling Mode Indoor: 80 °F DB / 67 °F WB Outdoor: 95 °F DB Pipe Length: 25 ft. Level Difference: 0 ft. Heating Mode Indoor: 70 °F DB Outdoor: 47 °F DB / 43 °F WB Pipe Length: 25 ft. Level Difference: 0 ft.

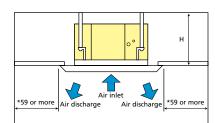
Note: Specifications are subject to change without notice.

FXZQ Accessories								
Model Name	FXZQ07M7VJU	FXZQ09M7VJU	FXZQ12M7VJU	FXZQ18M7VJU				
Navigation Remote Controller	BRC1E71	BRC1E71	BRC1E71	BRC1E71				
Simplified Wired Remote Controller*	BRC2A71	BRC2A71	BRC2A71	BRC2A71				
Remote Sensor Kit	KRCS01-1B	KRCS01-1B	KRCS01-1B	KRCS01-1B				
Decoration Panel	BYFQ60BU	BYFQ60BU	BYFQ60BU	BYFQ60BU				
Wiring Adaptor PCB (interface with aux/primary heater, humidifier, OA damper/fan)	KRP1B72	KRP1B72	KRP1B72	KRP1B72				
Long-Life Replacement Filter	KAFQ441B60	KAFQ441B60	KAFQ441B60	KAFQ441B60				
Sealing Member of Air Discharge Outlet	KDBHQ44B60	KDBHQ44B60	KDBHQ44B60	KDBHQ44B60				
Panel Spacer	KDBQ44B60	KDBQ44B60	KDBQ44B60	KDBQ44B60				
Fresh Air Intake Kit	KDDQ44XA60	KDDQ44XA60	KDDQ44XA60	KDDQ44XA60				

* Optional face plates available to provide a more intuitive user interface and disable specific functions

FXZQ Installation Space







(NOTE) Leave 7 7/8 or more space where marked with the \star , on sides where the air outlet is closed.

ABSOLUTE COMFORT

Wall-mounted Unit FXAQ_MVJU

Stylish. Compact. Convenient. Comfortable.

Our wall-mounted units are ideal for cooling or heating smaller zones such as hotel rooms, stores, small offices and restaurants. The compact, stylish design lets the unit blend discreetly into any interior design, and airflow can be sent in any of five different directions and programmed via remote control.

PDAIKIN			

Filter included

Features and Benefits

- Auto-swing mechanism ensures efficient air distribution via louvers that automatically close when the unit is turned off
- Wide air discharge outlet distributes a comfortable airflow throughout the entire space
- Horizontal louvers and front panel can be easily removed for cleaning
- Drain pipe can be easily hidden from sight
- Models range from 7.5 MBH to 24 MBH

Application

- Retail
- Restaurants
- Offices
- Hotels
- Multi-family residences



FXAQ Specifications

FXAQ Specificat	tions		0.6-Ton	0.75-Ton	1-Ton	1.5-Ton	2-Ton		
Model Name		FXAQ07MVJU	FXAQ09MVJU	FXAQ12MVJU	FXAQ18MVJU	FXAQ24MVJU			
Power Supply		V/ph/Hz			208-230/1/60				
Cooling Capacity		Btu/h	7,500	9,500	12,000	18,000	24,000		
Heating Capacity		Btu/h	8,500	10,500	13,500	20,000	27,000		
Refrigerant			R-410A	R-410A	R-410A	R-410A	R-410A		
Refrigerant Control				E	lectronic Expansion Va	alve			
Airflow Rate H/L		cfm	260/160	280/175	300/180	500/400	635/470		
Unit Weight		lbs.	25	25	25	31	31		
Unit Height		in.	11 3/8	11 3/8	11 3/8	11 3/8	11 3/8		
Unit Width		in.	31 1/4	31 1/4	31 1/4	41 3/8	41 3/8		
Unit Depth		in.	9	9	9	9	9		
Sound Pressure H/L		dB(A)	36/31	37/31	38/31	43/37	47/40		
Unit Condensate Con	nection	in. O.D.	11/16	11/16	11/16	11/16	11/16		
Dina Connections	Liquid	in.	1/4	1/4	1/4	1/4	3/8		
Pipe Connections	Gas	in.	1/2	1/2	1/2	1/2	5/8		
External Finish					White Casing				
Protection Devices			Fuse						
Protection Devices				Fa	n Motor Thermal Prote	ector			
Recommended Fuse/E	Breaker	A	15	15	15	15	15		
Standard Filter Type					Resin Net (washable)			

Nominal Conditions:

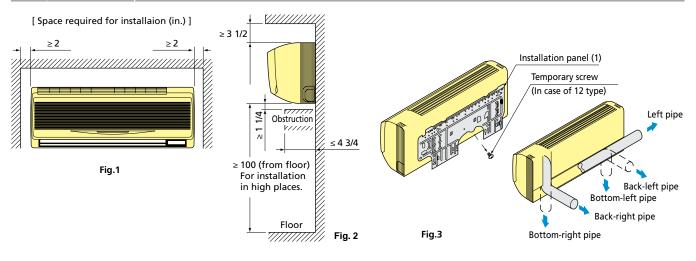
Cooling Mode Indoor: 80 °F DB / 67 °F WB Outdoor: 95 °F DB Pipe Length: 25 ft. Level Difference: 0 ft. Heating Mode Indoor: 70 °F DB Outdoor: 47 °F DB / 43 °F WB Pipe Length: 25 ft. Level Difference: 0 ft.

Note: Specifications are subject to change without notice.

FXAQ Accessories								
Model Name	FXAQ07MVJU	FXAQ09MVJU	FXAQ12MVJU	FXAQ18MVJU	FXAQ24MVJU			
Navigation Remote Controller	BRC1E71	BRC1E71	BRC1E71	BRC1E71	BRC1E71			
Simplified Wired Remote Controller*	BRC2A71	BRC2A71	BRC2A71	BRC2A71	BRC2A71			
Wireless Remote Controller	BRC7E818	BRC7E818	BRC7E818	BRC7E818	BRC7E818			
Remote Sensor Kit	KRCS01-1B	KRCS01-1B	KRCS01-1B	KRCS01-1B	KRCS01-1B			
Group Control Adaptor PCB (connects to external BMS)	KRP4A71	KRP4A71	KRP4A71	KRP4A71	KRP4A71			
Condensate Pump	DACA-CP1-1	DACA-CP1-1	DACA-CP1-1	DACA-CP1-1	DACA-CP1-1			

* Optional face plates available to provide a more intuitive user interface and disable specific functions

FXAQ Installation Space



ABSOLUTE COMFORT

Ceiling Suspended Unit FXHQ_MVJU

Slim. Efficient. Quiet. Easy to Maintain.

With its slim, elegant design, the FXHQ ceiling-suspended unit is a great fit for any light commercial space. Wide air openings provide a comfortable airflow and an innovative stream fan ensures quiet operation, making it ideal for retail stores, restaurants, classrooms and conference rooms.

Filter included



Features and Benefits

NUMBER

- One of our slimmest indoor units (less than 8") fits within any interior design
- Wide air discharge outlet distributes a comfortable airflow throughout the entire space
- Innovative stream fan technology keeps sound pressure levels low
- Installation is fast and optional drain-up kit can be added easily
- Bristle-free, non-dew flap and flat design make cleaning simple
- Long-life filter (maintenance-free for up to one year) is standard
- Models range from 12 MBH to 36 MBH

FXHQ Specifications

FXHQ Specification	ons		1-Ton	2-Ton	3-Ton	
Model Name			FXHQ12MVJU	FXHQ24MVJU	FXHQ36MVJU	
Power Supply		V/ph/Hz		208-230/1/60		
Cooling Capacity		Btu/h	12,000	24,000	36,000	
Heating Capacity		Btu/h	13,500	27,000	40,000	
Refrigerant			R-410A	R-410A	R-410A	
Refrigerant Control			Ele	ectronic Expansion Valve	2	
Airflow Rate H/L cfm 410/340			710/600	830/670		
Unit Weight	Unit Weight lb			80	90	
Unit Height		in.	7 11/16	7 11/16	7 11/16	
Unit Width		in.	37 13/16	55 1/8	62 5/8	
Unit Depth		in.	26 3/4	26 3/4	26 3/4	
Sound Pressure H/L		dB(A)	42/33	44/36	46/41	
Unit Condensate Conne	ction	in. O.D.	1	1	1	
Pipe Connections	Liquid	in.	1/4	3/8	3/8	
ripe connections	Gas	in.	1/2	5/8	5/8	
External Finish				White Casing		
Protection Devices			Fuse			
FIOLECTION DEVICES			Fan Motor Thermal Protector			
Recommended Fuse/Bre	aker	A	15	15	15	
Standard Filter Type			Resin	Net (with Mold Resista	int)	

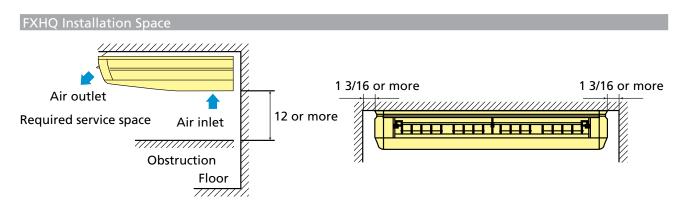
Nominal Conditions:

Cooling Mode Indoor: 80 °F DB / 67 °F WB Outdoor: 95 °F DB Pipe Length: 25 ft. Level Difference: 0 ft. Heating Mode Indoor: 70 °F DB Outdoor: 47 °F DB / 43 °F WB Pipe Length: 25 ft. Level Difference: 0 ft.

Note: Specifications are subject to change without notice.

FXHQ Accessories			
Model Name	FXHQ12MVJU	FXHQ24MVJU	FXHQ36MVJU
Navigation Remote Controller	BRC1E71	BRC1E71	BRC1E71
Simplified Wired Remote Controller*	BRC2A71	BRC2A71	BRC2A71
Wireless Remote Controller	BRC7E83	BRC7E83	BRC7E83
Remote Sensor Kit	KRCS01-1B	KRCS01-1B	KRCS01-1B
Wiring Adaptor PCB (interface with aux/primary heater, humidifier, OA damper/fan)	KRP1B71	KRP1B71	KRP1B71
Group Control Adaptor PCB (connects to external BMS)	KRP4A72	KRP4A72	KRP4A72
Replacement long-life filter	KAFJ501D56	KAFJ501D112	KAFJ501D160
L-type piping kit	KHFP5M35	KHFP5M63	KHFP5M160

* Optional face plates available to provide a more intuitive user interface and disable specific functions



Floor-Standing Units FXLQ_MVJU/FXNQ_MVJU

Versatile. Logical. Durable. Quiet.

The ideal way to save space, our floor-standing units can easily be installed along a perimeter wall – or concealed. The air distribution from these models will allow you to find the right balance for classrooms, hospital rooms, office hallways or similar spaces.



FXLQ/FXNQ Specifications

			Exposed			Concealed		
FXLQ/FXNQ Speci	ficatio	ns	1-Ton	1.5-Ton	2-Ton	1-Ton	1.5-Ton	2-Ton
Model Name			FXLQ12MVJU	FXLQ18MVJU	FXLQ24MVJU	FXNQ12MVJU	FXNQ18MVJU	FXNQ24MVJU
Power Supply		V/ph/Hz		208-230/1/60			208-230/1/60	
Cooling Capacity		Btu/h	12,000	18,000	24,000	12,000	18,000	24,000
Heating Capacity		Btu/h	13,500	20,000	27,000	13,500	20,000	27,000
Refrigerant			R-410A	R-410A	R-410A	R-410A	R-410A	R-410A
Refrigerant Control			Elect	ronic Expansion V	alve	I	Electronic Expansion	Valve
Airflow Rate H/L		cfm	280/210	490/380	560/420	280/210	490/380	560/420
Unit Weight		lbs.	66	80	80	51	60	60
Unit Height		in.	23 5/8	23 5/8	23 5/8	24	24	24
Unit Width		in.	44 7/8	55 7/8	55 7/8	42 1/8	53 1/8	53 1/8
Unit Depth		in.	8 3/4	8 3/4	8 3/4	8 5/8	8 5/8	8 5/8
Sound Pressure H/L		dB(A)	36/33	40/35	41/36	36/33	40/35	41/36
Unit Condensate Connec	tion	in. O.D.	27/32	27/32	27/32	27/32	27/32	27/32
Pipe Connections	Liquid	in.	1/4	1/4	3/8	1/4	1/4	3/8
ripe connections	Gas	in.	1/2	1/2	5/8	1/2	1/2	5/8
External Finish			I	vory White Casing			Galvanized Steel Pla	ate
Protection Devices				Fuse			Fuse	
Protection Devices			Fan M	lotor Thermal Prot	ector	Fa	an Motor Thermal Pro	tector
Recommended Fuse/Bre	aker	А	15	15	15	15	15	15
Standard Filter Type			Resin N	let (with Mold Res	istant)	Res	in Net (with Mold Re	sistant)

Nominal Conditions:

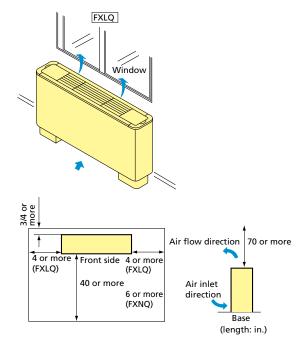
Cooling Mode Indoor: 80 °F DB / 67 °F WB Outdoor: 95 °F DB Pipe Length: 25 ft. Level Difference: 0 ft. Heating Mode Indoor: 70 °F DB Outdoor: 47 °F DB / 43 °F WB Pipe Length: 25 ft. Level Difference: 0 ft.

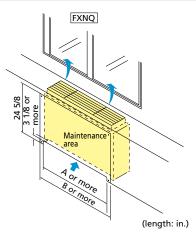
Note: Specifications are subject to change without notice.

FXLQ/FXNQ Accessories						
Model Name	FXLQ12MVJU	FXLQ18MVJU	FXLQ24MVJU	FXNQ12MVJU	FXNQ18MVJU	FXNQ24MVJU
Navigation Remote Controller	BRC1E71	BRC1E71	BRC1E71	BRC1E71	BRC1E71	BRC1E71
Simplified Wired Remote Controller*	BRC2A71	BRC2A71	BRC2A71	BRC2A71	BRC2A71	BRC2A71
Wireless Remote Controller	BRC4C82	BRC4C82	BRC4C82	BRC4C82	BRC4C82	BRC4C82
Remote Sensor Kit	KRCS01-1B	KRCS01-1B	KRCS01-1B	KRCS01-1B	KRCS01-1B	KRCS01-1B
Wiring Adaptor PCB (interface with aux/primary heater, humidifier, OA damper/fan)	KRP1B71	KRP1B71	KRP1B71	KRP1B71	KRP1B71	KRP1B71
Group Control Adaptor PCB (connects to external BMS)	KRP4A71	KRP4A71	KRP4A71	KRP4A71	KRP4A71	KRP4A71

* Optional face plates available to provide a more intuitive user interface and disable specific functions

FXLQ/FXNQ Installation Space





(IMPORTANT) Leave sufficient clearance for air inlet and maintenance.

Model	A (in.)	B (in.)
FXNQ12MVJU	28	46
FXNQ18 · 24MVJU	39	57

www.daikinac.com 21

ABSOLUTE COMFORT

100% Outside Air Processing Unit FXMQ_MFVJU

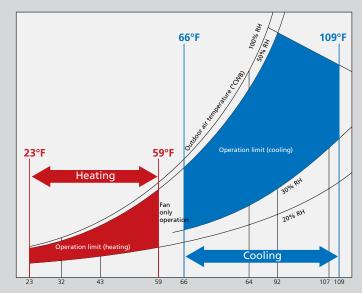
Concealed. Powerful. Compact. Quiet. Fresh Air Quality.

Both fresh air treatment and heating and cooling can be achieved successfully in a single system via heat pump technology without the usual design problems associated with balancing air supply and discharge. Fan coil units and outdoor air processing unit can be connected to the same refrigerant line, resulting in enhanced design flexibility and a significant reduction in total system costs.



Operational Characteristics

When the suction air temperature is between 66°F and 109°F the Outside Air Processing Unit operates in cooling, and when between 23°F and 59°F, it operates in heating. The OA processing unit will work in energy saving fan only between 59°F and 66°F; this is not configurable.



Features and Benefits

- Can be connected to all North American Daikin VRV systems
- Available in three capacities, nominal 48, 72 and 96 MBH
- The nominal airflow are 635, 988, and 1,236 CFM respectively
- External static pressure capabilities of up to 1.03" W.G. allows for flexibility with duct work and filtration choices
- The indoor unit is controlled to a set cooling and heating discharge air temperature allowing the flexibility to integrate with a standard Daikin indoor unit or duct directly to the space
- A low profile design of only 18.5" high reduces the required installation space and can eliminate mechanical rooms or additional structural supports associated with traditional OA systems
- Indoor Air Quality options include MERV 8 and 13 filters and filter boxes
- Connects directly and seamlessly into the Daikin local and centralized control suite

FXMQ_MFVJU Specifications

FXMQ_MFVJU Sp	ecificat	ions	4-Ton	6-Ton	8-Ton		
Model Name			FXMQ48MFVJU	FXMQ72MFVJU	FXMQ96MFVJU		
Power Supply		V/ph/Hz		208-230/1/60			
Cooling Capacity		Btu/h	48,000	72,000	96,000		
Heating Capacity		Btu/h	30,000	47,000	59,000		
Airflow Rate		cfm	635	988	1,236		
Unit Weight		lbs.	190	271	271		
Unit Height		in.	18 1/2	18 1/2	18 1/2		
Unit Width		in.	29 1/4	54 3/8	54 3/8		
Unit Depth	nit Depth		43 5/16	43 5/16	43 5/16		
Sound Pressure		dB(A)	42	47	47		
External Static Pressure		in. W.G.	0.88	0.96	1.03		
Dina Connections	Liquid	in.	3/8	3/8	3/8		
Pipe Connections	Gas	in.	5/8	3/4	7/8		
External Finish				Galvanized Steel Plate			
Protection Devices				Fuse			
Protection Devices			Fa	n Motor Thermal Protec	tor		
Operating Range - Cool	ing	°F	66	5 DB/59 WB - 95 DB/90 V	VB		
Operating Range - Heat	ing	°F		23 DB to 68 DB			
Discharge Air Temp Co	oling	°F	55 - 77				
Discharge Air Temp He	ating	°F		64 - 86			

Connection Rules

- When the Outside Air Processing Unit (OA processing unit) is used in conjunction with standard indoor unit(s) on a single piping network, the total combined connected capacity ratio of standard indoor unit(s) and OA processing unit must be equal or within 50% and 100% of the capacity of the condensing unit. In addition, the connected capacity of the OA processing unit must be equal or less than 30% of the capacity of the condensing unit.
- When the condensing unit is dedicated to the OA processing unit, the connected capacity of the OA processing unit must be equal or within 50% to 100% of the capacity of the condensing unit.

Nominal Conditions:

Cooling Mode Discharge Set Temperature: 64 °F DB Outdoor: 91 °F DB, 82 °F WB (68% RH) Pipe Length: 25 ft. Level Difference: 0 ft.

Heating Mode

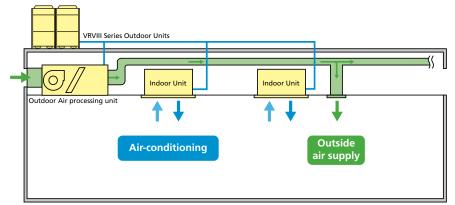
Discharge Set Temperature: 77 °F DB Outdoor: 32 °F DB, 27 °F WB (50% RH) Pipe Length: 25 ft. Level Difference: 0 ft.

25 9/16" or more

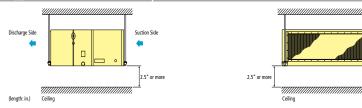
Note: Specifications are subject to change without notice.

FXMQ_MFVJU Accessories			
Model Name	FXMQ48MFVJU	FXMQ72MFVJU	FXMQ96MFVJU
Navigation Remote Controller	BRC1E71	BRC1E71	BRC1E71
Wireless Remote Controller	BRC4C82	BRC4C82	BRC4C82
Remote Sensor Kit	KRCS01-1B	KRCS01-1B	KRCS01-1B
Wiring Adaptor PCB (interface with aux/primary heater, humidifier, OA damper/fan)	KRP1B71	KRP1B71	KRP1B71
Group Control Adaptor PCB (connects to external BMS)	KRP4A71	KRP4A71	KRP4A71
High Efficiency Filter Kit (MERV 13)	DACA-MQ48F-13-1K	DACA-MQ96F-13-1K	DACA-MQ96F-13-1K
High Efficiency Filter Kit (MERV 8)	DACA-MQ48F-8-1K	DACA-MQ96F-8-1K	DACA-MQ96F-8-1K





FXMQ_MFVJU Installation Space



ABSOLUTE COMFORT



WARNINGS:

- Always use a licensed installer or contractor to install this product. Do not try to install the product yourself. Improper installation can result in water or refrigerant leakage, electrical shock, fire or explosion.
- Use only those parts and accessories supplied or specified by Daikin. Ask a licensed contractor to install those parts and accessories. Use of unauthorized parts and accessories or improper installation of parts and accessories can result in water or refrigerant leakage, electrical shock, fire or explosion.
- Read the User's Manual carefully before using this product. The User's Manual provides important safety instructions and warnings. Be sure to follow these instructions and warnings.

For any inquiries, contact your local Daikin sales office.









© 2011 Daikin Industries, Limited.

Daikin[®], Daikin AC Absolute Comfort,[®] and its design, VRV[®] and REFNET[®] are trademarks pending or registered trademarks of Daikin Industries, Limited. All rights reserved. LowWorks[®] and LON[®] are registered trademarks of Echelon Corporation. BACnet[®] is a Data Communication Protocol for Building Automation and Control Networks, developed under the auspices of the American Society of Heating, Refrigerating and Air-Conditioning Engineers (ASHRAE).



Organization: DAIKIN INDUSTRIES, LTD. AIR CONDITIONING MANUFACTURING DIVISION

Scope of Registration: THE DESIGN/DEVELOPMENT AND MANUFACTURE OF COMMERCIAL AIR CONDITIONING, HEATING, COOLING, REFRIGERATING EQUIPMENT, RESIDENTIAL AIR CONDITIONING EQUIPMENT, HEAT RECLAIM VENTLATION, AIR CLEANING EQUIPMENT, MARINE TYPE CONTAINCE REFRIGERATION UNITS, COMPRESSORS AND VALVES.



Organization: DAIKIN INDUSTRIES (THAILAND) LTD. Scope of Registration: THE DESIGN/DEVELOPMENT AND MANUFACTURE OF AIR CONDITIONERS AND THE COMPONENTS INCLUDING

COMPRESSORS USED FOR THEM



All of the Daikin Group's business facilities and subsidiaries in Japan are certified under the ISO 14001 International standard for environmental management.

Daikin AC (Americas), Inc. 1645 Wallace Drive, Suite 110 Carrollton, TX 75006 USA www.daikinac.com info@daikinac.com 866-4DAIKIN 972-245-1510

Dealer Information

PCVINDUSE11-02C

Daikin's products are subject to continuous improvements. Daikin reserves the right to modify product design, specifications and information in this brochure without notice and without incurring any obligations.